

UVic CES Faculty Report for Courses Offered in ED (201901)

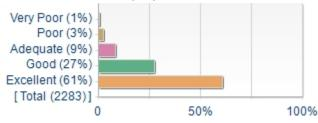
UVic Course Experience Survey - Spring 2019

Project Audience 4776 Responses Received 2269 Response Ratio 48%

Creation Date Tue, Jul 02, 2019

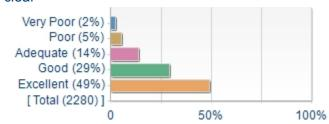


I Instructor's Teaching - Students' Ratings on the Following Statements:



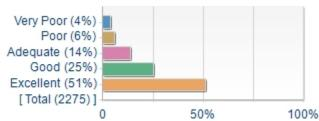
Statistics	Value
Response Count	2283
Mean	4.45
Median	5.00
Standard Deviation	0.81

1. The instructor was prepared for course sessions 2. The instructor's explanations of concepts were clear



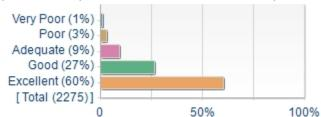
Statistics	Value
Response Count	2280
Mean	4.18
Median	4.00
Standard Deviation	1.01

3. The instructor motivated you to learn in this course



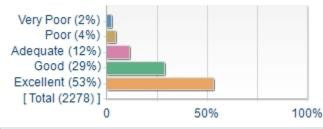
Statistics	Value
Response Count	2275
Mean	4.14
Median	5.00
Standard Deviation	1.11

4. The instructor was available to answer your questions or provide extra assistance as required



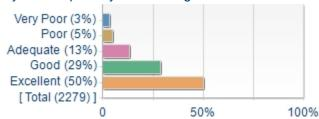
Statistics	Value
Response Count	2275
Mean	4.42
Median	5.00
Standard Deviation	0.86

5. The instructor ensured that your assignments and tests were returned within a reasonable time



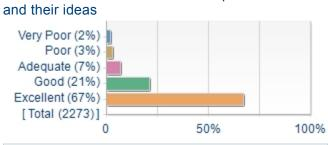
Statistics	Value
Response Count	2278
Mean	4.26
Median	5.00
Standard Deviation	0.98

6. The instructor was helpful in providing feedback to you to improve your learning in this course

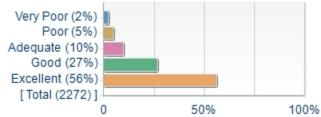


Statistics	Value
Response Count	2279
Mean	4.17
Median	4.00
Standard Deviation	1.05

7. The instructor demonstrated respect for students 8. Overall, the instructor was effective in this course



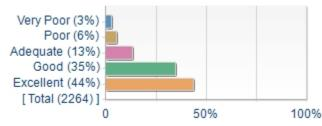
Statistics	Value
Response Count	2273
Mean	4.48
Median	5.00
Standard Deviation	0.89



Statistics	Value
Response Count	2272
Mean	4.30
Median	5.00
Standard Deviation	0.99

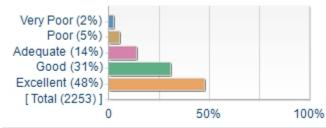
Il Course Design - Students' Ratings on the Following Statements:

1. The course structure, goals and requirements were clear



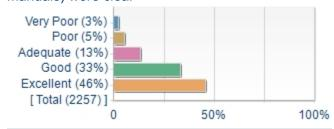
Statistics	Value
Response Count	2264
Mean	4.11
Median	4.00
Standard Deviation	1.02

the course content



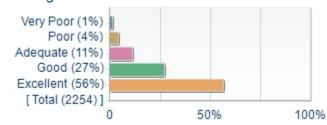
Statistics	Value
Response Count	2253
Mean	4.16
Median	4.00
Standard Deviation	1.00

2. The materials provided for learning the course content (e.g. handouts, posted material, lab manuals) were clear



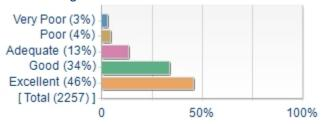
Statistics	Value
Response Count	2257
Mean	4.14
Median	4.00
Standard Deviation	1.01

3. The assigned work helped your understanding of 4. The course provided opportunities for you to become engaged with the course material, for example through class discussions, group work, student presentations, on-line chat, or experiential learning



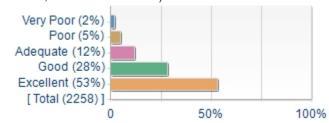
Statistics	Value
Response Count	2254
Mean	4.33
Median	5.00
Standard Deviation	0.92

5. The methods of assessment used to evaluate your learning in the course were fair



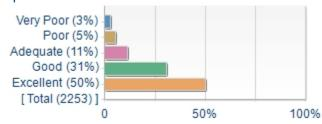
Statistics	Value
Response Count	2257
Mean	4.15
Median	4.00
Standard Deviation	1.01

6. The course provided relevant skills and information (e.g. to other courses, your future career, or other contexts)



Statistics	Value
Response Count	2258
Mean	4.25
Median	5.00
Standard Deviation	0.98

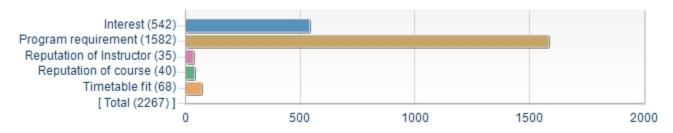
7. Overall, the course offered an effective learning experience



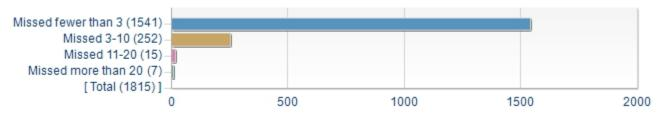
Statistics	Value
Response Count	2253
Mean	4.20
Median	5.00
Standard Deviation	1.01

III Statements About The Students:

My primary reason for taking the course.



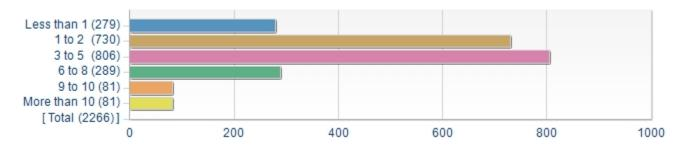
The approximate number of classes or labs that I did not attend



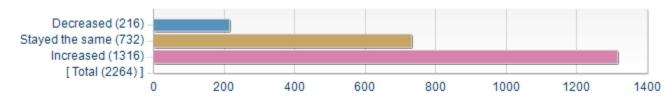
Relative to other courses I have taken at UVic, the workload in this course was



The approximate number of hours per week I spent studying for this course outside of class time:

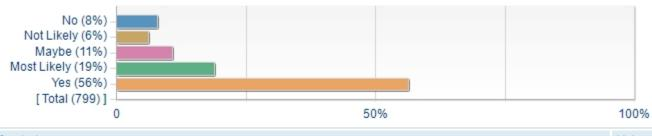


As a result of my experience in this course, my interest in the material:



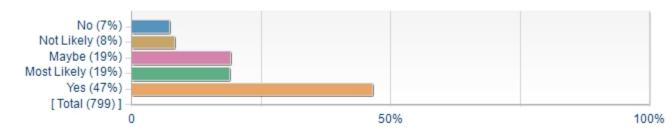
IV Additional Statments:

Would you recommend instructor to other students?



Statistics	Value
Response Count	799
Mean	4.10
Median	5.00
Standard Deviation	1.27

Would you recommend this course to other students?



Statistics	Value
Response Count	799
Mean	3.89
Median	4.00
Standard Deviation	1.28

My Instructor gave time in class to complete this survey.

Options	Count	Percentage
Yes	1220	55%
No	813	37%
Does not apply (online course, field course, etc.)	178	8%