A Review of Canadian Metropolitan Regions

Andrew Sancton Vancouver BC December 11, 2009 asancton@uwo.ac

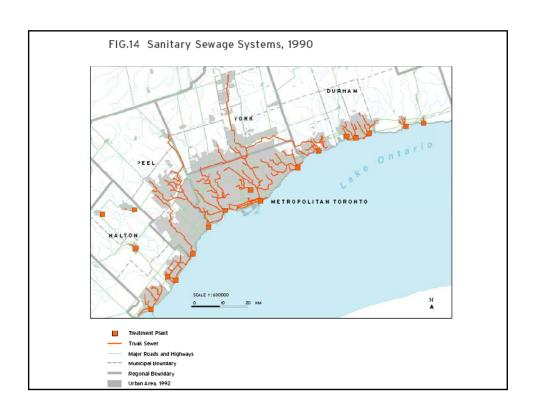
Table 1: Canaca's Ten Most Populous Census Metropolitan Areas, 2006

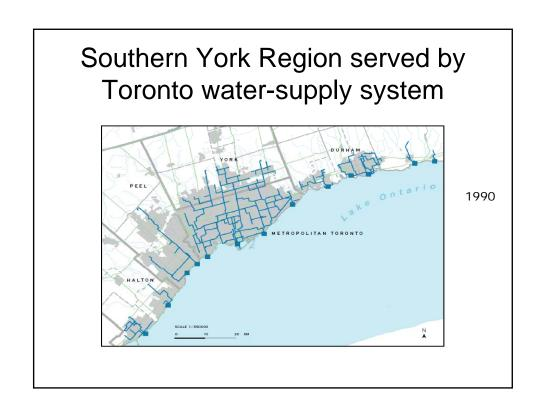
CMA	2006 population	% increase since 2001	% of population in central city	% visible minority	% foreign born
Toronto	5113149	9.2	49.0	42.9	45.7
Montreal	3635571	5.3	44.6	16.5	20.6
Vancouver	2116581	6.5	27.3	39.5	41.7
Ottawa- Gatineau	1130761	5.9	71.8	16.D	18.1
Calgary	1079310	13.4	91.4	22.2	23.6
Edmonton	1034945	10.4	70.6	17.1	18.5
Quebec	715515	4.2	68.6	2.3	3.7
Winnipeg	694668	2.7	91.1	15.D	17.8
Hamilton	692991	4.6	72.8	12.3	24.3
London	457720	5.1	77.0	11.1	19.3
CANADA	31612897	5.4		13.4	18.4

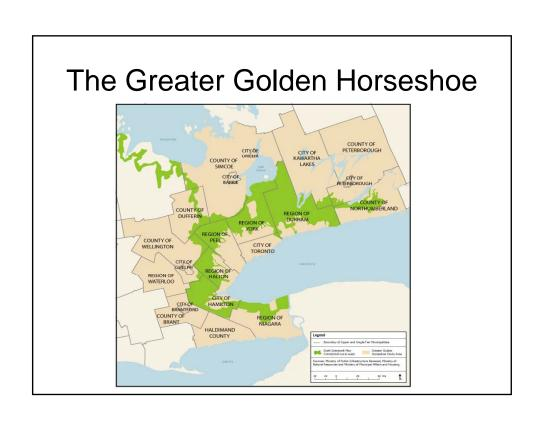
Source: http://www12.statcan.ca/english/census06/release/index.cfm

4 types of institutional arrangements

- 1. No multi-functional metropolitan institution (Toronto)
- 2. Multi-functional metropolitan institution (Montreal, Vancouver, Quebec City)
- 3. Federal-government institution (National Capital commission for Ottawa-Gatineau)
- 4. A single municipality (Calgary, Winnipeg)







Montreal Metropolitan Community

CMM created in 2000



Quebec Metropolitan Community



